IFPLL BASEBALL EQUIPMENT GUIDE

All players are required to supply some equipment each season. Here is a breakdown:

UNIFORMS

- SHIRTS, HATS: Provided by the league, with the players able to keep both.
- PANTS: Players must provide their own pants. Color varies per age groups:
 - •T-Ball and Instructional: Black or grey pants (athletic or baseball-specific style)
 - •7U and above: Grey baseball pants
- BELTS, SOCKS, STIRRUPS: Not provided and optional.

GEAR

Players must provide their own baseball gloves, helmets, bats and water bottles. Please be sure to label all personal gear. Baseballs are provided to each team for games and practices.

- GLOVES: Players may use any size/brand glove.
 See glove size chart or visit HERE.
- BATS: Players must supply their own bats. Bats MUST contain USA Baseball approval stamp see photo at right for example.
 See bat size chart on back or visit HERE.



USA BASEBALL bat stamp

- SHOES: Baseball spikes are recommended, but not required.
 (METAL SPIKES ARE NOT PERMITTED)
- CHEST PROTECTION/HEARTGUARD: All players must wear a shirt with chest protection under their uniform or a heartguard over their uniform when playing in the field.
- **HELMETS:** Players must supply their own helmets (any brand).
 - •For ages 5-10, all batting helmets are **REQUIRED** to have a facemask or faceguard. No player will be allowed to bat wearing a batting helmet without a facemask or faceguard.
 - •Starting at age 11, a facemask/faceguard is **STRONGLY RECOMMENDED**, but **NOT** required.
- See illustration below:

APPROVED



FACEMASK



FACEGUARD

NOT APPROVED FOR AGES 5-10



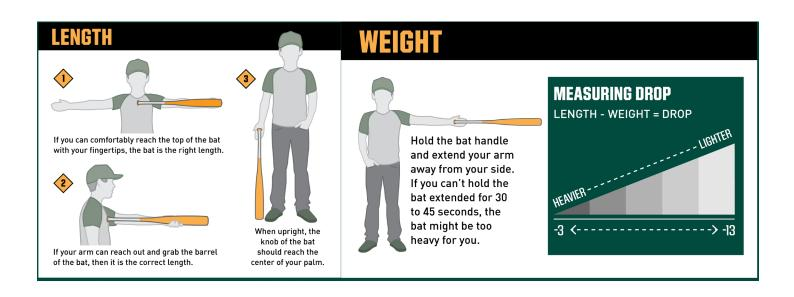
NO MASK, GUARD



BAT SIZING CHART

Weight (lbs)	Height (feet & inches)									
	3' to 3'4"	3'5" to 3'8"	3'9" to 4'	4'1" to 4'4"	4'5" to 4'8"	4'9" to 5'	5'1" to 5'4"	5'5" to 5'8"	5'9" to 6'	Over 6'1"
Less than 60	26"	27"	28"	29"	29"					
61-70	27"	27"	28"	29"	30"	30"				
71-80		28"	28"	29"	30"	30"	31"			
81-90		28"	29"	29"	30"	30"	31"	32"		
91-100		28"	29"	30"	30"	31"	31"	32"		
101-110		29"	29"	30"	30"	31"	31"	32"		
111-120		29"	29"	30"	30"	31"	31"	32"		
121-130		29"	29"	30"	30"	31"	32"	33"	33"	
131-140		29"	30"	30"	31"	31"	32"	33"	33"	
141-150			30"	30"	31"	31"	32"	33"	33"	
151-160			30"	31"	31"	32"	32"	33"	33"	33"
161-170				31"	31"	32"	32"	33"	33"	34"
171-180						32"	33"	33"	34"	34"
180 +							33"	33"	34"	34"

Most Popular Length by Age								
Age	5-7	8-9	10	11-12	13-14	15-16		
Length	24"-26"	26"-28"	28"-29"	30"-31"	31"-32"	32"-33"		

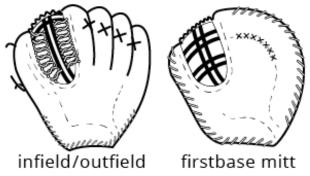




GLOVE SIZING CHART

BASEBALL GLOVE SIZING CHART BY POSITION

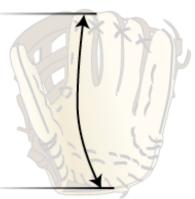
AGE	CATCHER	FIRST BASE	SECOND BASE / SHORT STOP	THIRD BASE	PITCHER	OUTFIELD
UNDER 7	29.5 - 30"	11.5"	8-10.5"	8-10.5"	8-10.5"	9-10.5"
8 - 10	30-31"	11.5-12"	10.5-11.25"	10.5-11.5"	10.5- 11.5"	10-12"
11 - 13	30-32.5"	11.5-12"	11-11.5"	11-11.75"	11.5-12"	11.75- 12.75"
OVER 14	32-34.5"	12-13"	11.25-11.5"	11.5-12"	11.5-12"	12-13"





catcher's mitt

- 1) pick the glove for your position
- 2) with a flexible measuring tape, measure from the index pocket top to the heel bottom



3) compare your measurement with the recommended sizes

